TURNING EHDI DATA INTO ACTION

MARCH 2, 2020



Iowa's Early Hearing Detection & Intervention Program



DISCLOSURES

We have no relevant financial or nonfinancial relationships in the products or services described, reviewed, evaluated or compared in this presentation.



OBJECTIVES

Objective 1: Identify critical gaps in follow-up processes based on data findings.

Objective 2: Collaborate on solutions and develop a goal-driven action plan.

Objective 3: Evaluate the plan's effectiveness after implementation and determine the next course of action.





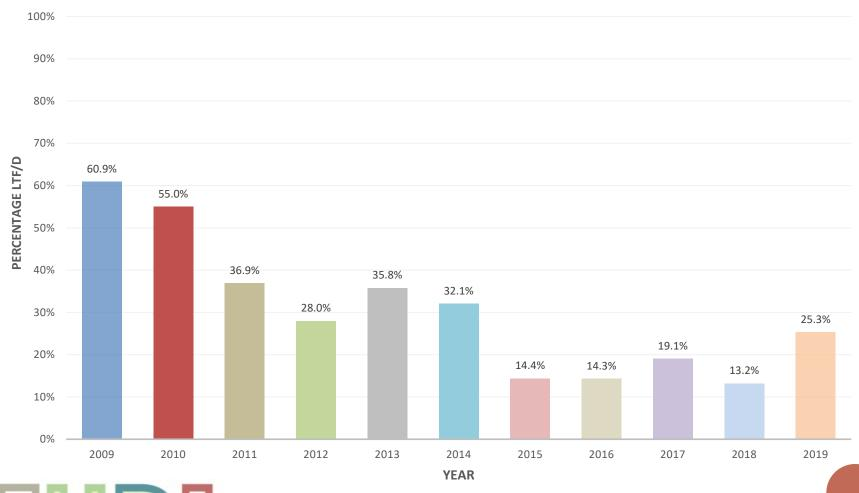
DATA REVIEW



IOWA'S PROGRESS ON MEETING 1-3-6 GOALS

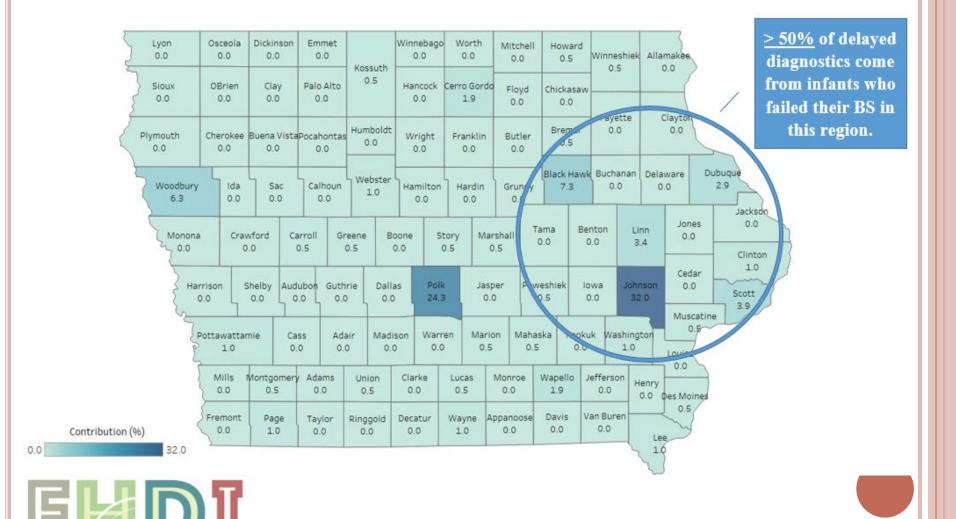


LOST TO FOLLOW-UP/DOCUMENTATION



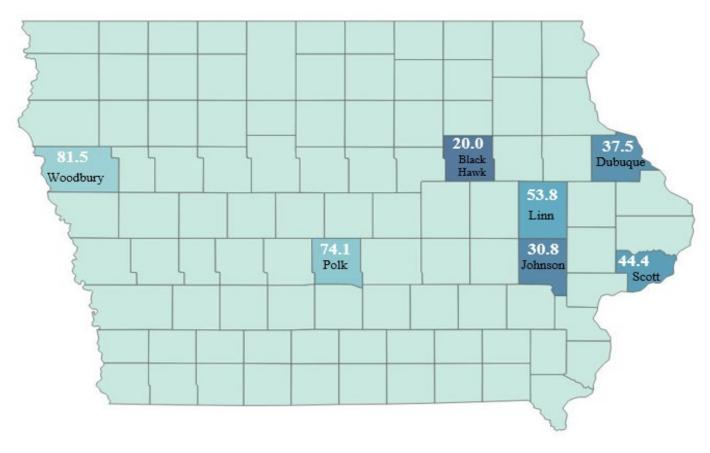


COUNTY CONTRIBUTION OF DELAYED DIAGNOSTICS BY COUNTY OF FINAL BIRTH SCREEN



Iowa's Early Hearing Detection & Intervention Program

THE PERCENT OF INFANTS WHO RECEIVED THEIR DIAGNOSIS OF HEARING LOSS BY 3 MONTHS OF AGE BY COUNTY OF FINAL BIRTH SCREEN





What Percent of Infants Are Diagnosed with Hearing Loss on Time by Location of Diagnostic Provider?

Provider of PHI	Dx (HL) < 3 Months (%)	Median Days to PHI
Dx Provider in Iowa City	26.4	136.0
Dx Provider in Clive	62.9	66.0
Dx Provider in Des Moines	70.7	59.0
Dx Provider in Boys Town, Nebraska	82.8	48.0
Dx Provider in Sioux City	94.1	33.0
Dx Provider in Iowa City	88.2	43.0



The Iowa City provider diagnoses the greatest number of infants with HL, but diagnoses only 26% of infants with HL by 3 months of age. The overall state rate for diagnosis = **58.9%**.



TARGETING PROVIDERS

- Data
- Providers List
- Prioritize the List





TURNING DATA INTO ACTION PROCESS



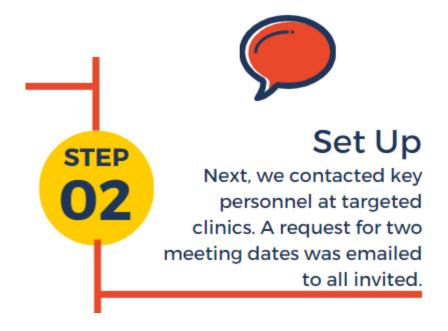


TURNING DATA INTO ACTION PROCESS STEP 1: PREPARE

Prep To prepare for meetings, Iowa EHDI staff met weekly with their epidemiologist to strategize



TURNING DATA INTO ACTION PROCESS STEP 2: SET UP





FIRST MEETING INVITATION

hope this email finds you doing well! Amanda just finished analyzing the last five years' worth of EHDI data of for lowa infants. We would like to share the findings and identify areas we can work together to strengthen the greater system of EHDI.

The findings show that clinic/hospital name has closed some gaps and made huge strides in certain areas of performance. We have also researched and identified key factors within the clinic/hospital name that contribute to late diagnosis, lost to follow-up, and other aspects within the clinic/hospital name network that we think will be of interest to you. We would like to present the findings to you and other professionals within newborn hearing screening and the audiological care community in order to identify key areas for programming to strengthen the system of care for infants and children. We also want to hear from you how best the areas of concern could be targeted to ensure best practices and potentially help us with future programming.

We would like to schedule two meetings. The first meeting will be to review the findings and ask questions. The second meeting will be to develop quality improvement strategies. Please send some dates and times that will work for you and your team. (we also listed who we thought should be there and asked for others we may have missed that they would like included)



TURNING DATA INTO ACTION PROCESS STEP 3: FIRST MEETING







TURNING DATA INTO ACTION PROCESS STEP 4: SECOND MEETING







SAMPLE AGENDA FOR THE SECOND MEETING

- Introduction & Ice-Breaker (5 minutes)
- Discuss diagnosis processes for both
 NICU and Well-baby infants(10 minutes)
- Discuss barriers (20 minutes)
- Discuss QI strategy & solutions (25 minutes)



TURNING DATA INTO ACTION PROCESS STEP 5: NEXT STEPS

Next Steps

Done! Right? Not Quite.







TURNING DATA INTO ACTION PROCESS





LESSONS LEARNED

- Level of engagement may vary
- Encouragement to think outside the box
- Engaging managers and QI coordinators
- Centering discussion around control or influence
- Keep the change small to start
- Offer to be a part of the solution
- Build rapport



LESSONS LEARNED

- Document progress throughout
- Prioritize work
- Don't be afraid to use data
 - Tell your story
 - Influence change
 - Don't shy away from talking about inequities, problems, or gaps
- Celebrate the wins!



NEXT UP FOR IOWA EHDI

- Continue QI work with current providers
- Review and revise process
- Target additional providers
- Additional analysis, quantitative and qualitative
- Explore collaboration with other providers
- Publish data analysis findings
- Use data to prioritize follow-up



PRESENTER CONTACT INFORMATION

Shalome Musigñac-Jordán

shalome.musignac-Jordan@idph.iowa.gov

 $(515)\ 201-6035$

Tammy O'Hollearn

tammy.ohollearn@idph.iowa.gov

(515) 242-5639

